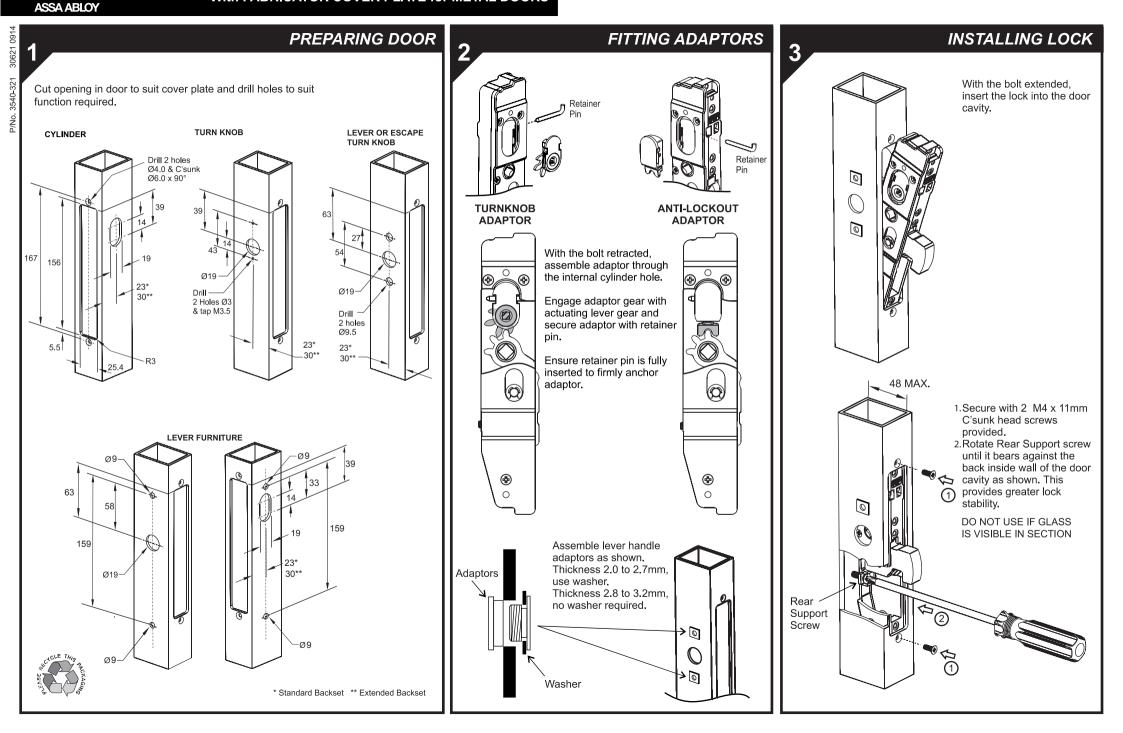


# 3540 SERIES MORTICE DEADLOCK

With FABRICATOR COVER PLATE for METAL DOORS



# FITTING ACCESSORIES

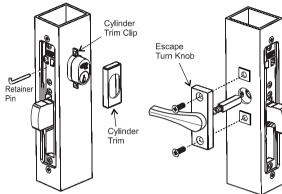
**INSTALLING STRIKE** 

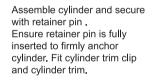


ESCAPE TURN KNOB

TURN KNOB

Turn Knob



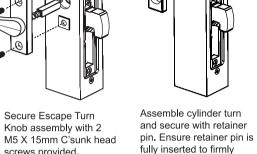


LEVER

Knob assembly with 2 M5 X 15mm C'sunk head screws provided.

Cylinder

Retainer



anchor cylinder. Fit

cvlinder trim.

LEVER FURNITURE

0

Assemble cylinder and secure with

retainer pin. Ensure retainer pin is fully

inserted to firmly anchor cylinder. Secure

lever handle and opposing trim plate with 2

M5 X 15mm C'sunk head screws provided.

Ø-

Gua

Ø-

CYLINDER TURN

Cut connecting bar to allow 10mm to protrude from door face. Secure Turn Knob assembly with 2 M5 X cylinder trim clip and 15mm C'sunk head screws provided.

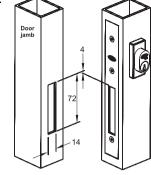
COVERPLATE

Secure Coverplate to lock with 3 M4 x 11mm C'sunk head screws provided.

### Cutting of Bolt Hole 3540, 3542 Only

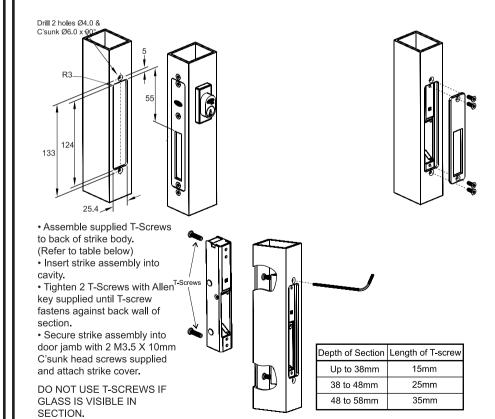
5

Cut hole in door jamb as shown. Door iamt



## Fitting of Sliding Door Strike - 3541 Only

Cut opening in door jamb to suit strike plate and drill holes as shown.



Secure Lever Handle assembly with 2 M5 X 15mm C'sunk head screws provided.

The global leader in door opening solutions