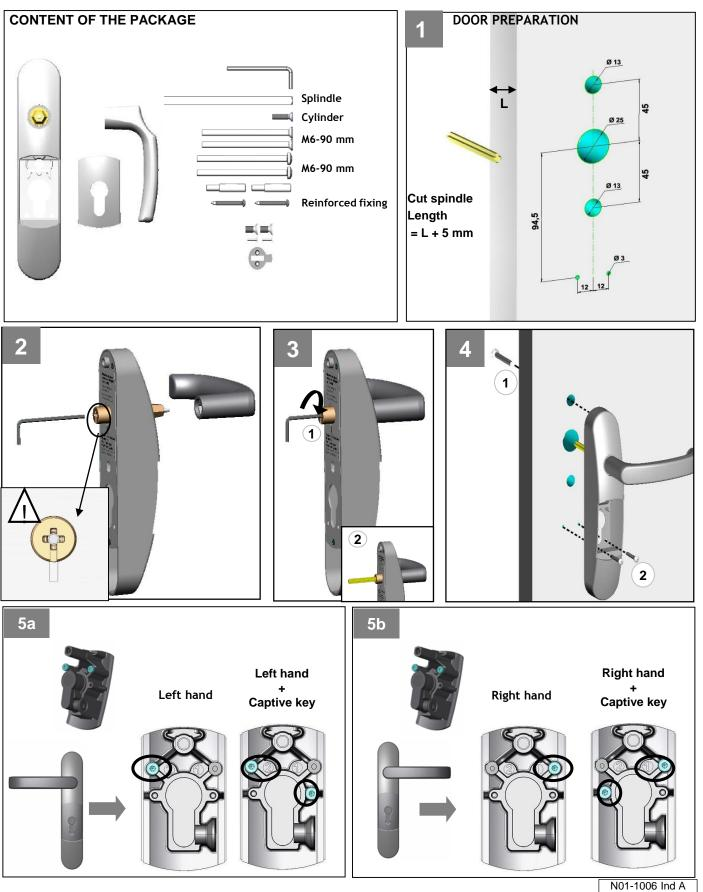
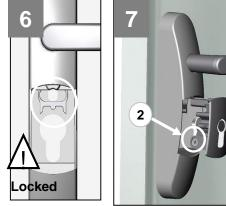
## Installation Instructions for FLUID Outside Lever Trim

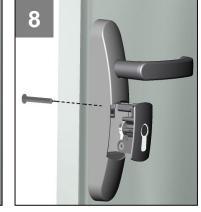




ASSA ABLOY Australia Pty Limited © 2007

ASSA ABLOY the global leader in door opening solutions







## 10 OPERATING

-Check the free movement of the follower by operating the handle: the bolt(s) must retract without abnormal effort.

- Check if the panic exit device works correctly by pushing on the operating bar (with the trim locked and unlocked).

The spindle must not be too long to avoid any pressure onto the panic exit device. Adjust it if necessary.



11

CHANGING THE CYLINDER (product already installed) Remove the key. Do not handle the cylinder during the operation

1







12

CLUTCHABLE FUNCTION



Trim locked by key



Disengaged without damage



Reset in original position

2

ASSA ABLOY is the global leader in door opening solutions, dedicated to satisfying end-user needs for security, safety and convenience